TECHNICAL SPECIFICATIONS



Portable Flow Meter **Series 2440**

The Series 2440 provides air flow measurements in mass, volume, and velocity. The Series is designed for measuring ducts, pipes, stacks, vents, insitu calibrations, and airflow traverses. Models range from lab grade to industrial high heat. The Series 2440 includes:

- The highest repeatability, accuracy, and reliability available
- The fastest response to temperature and velocity changes in the industry
- Constant temperature thermal technology
- Excellent sensitivity to low velocities
- Insensitive to dirt and particulates in the flow stream
- Insensitive to installation angle
- 1,500 point data memory for recording traverses and other measurements
- Internal and exportable data logging

- Completely field configurable using the local user interface
- User-configurable low velocity cut-off, reference conditions, time constraints, and flow area
- Built-in flow totalizers and elapsed time
- Velocity-temperature mapping for wide ranging velocity and temperature
- Sensors do not overheat at zero flow by using a unique constant temperature control method and power limiting design
- Sensor lead-length independent circuitry

Kurz Instruments is dedicated to manufacturing and marketing the best thermal mass flow meters available and to support our customers in their efforts to improve their businesses.

Applications

Industrial hygiene

Survey tests

HVAC supply and return ducts, grills, diffusers, and testing

Flow balancing

Clean rooms

Fume hoods

Combustion air velocity and

flow calibration

Duct, stack, and pipe velocity traverses

Coal-fired power plant stacks

Research and development

General purpose air flow measurements



Kurz Instruments, Inc. 2411 Garden Road Monterey, CA 93940 800-424-7356 www.KurzInstruments.com



SERIES FEATURES & SPECIFICATIONS

- Easy-to-use interface
 Backlit display / keypad
 2-lines of 16-characters each
- Configuration upload/download
- User-configurable English or metric units for mass flow rate, mass velocity, and process temperature
 °C, °F, KGH, KGM, NCMH, NLPM, NMPS, PPH, PPM, SCFH, SCFM, SCMH, SFPM, SLPM, SMPS
- Excellent resolution and noise rejection 16-bit ADC, 50 Hz or 60 Hz
- Time constant (configurable)
 0 to 600 seconds
- User-selectable flow display (scrolling or static)
- All-metal aluminum display module
- Battery charger, 100-240 VAC, 50/60 Hz Nickel-Metal-Hydride 4.5 AH highperformance battery, 2.5 hour /full charge
- Rugged carrying case
- European Union CE compliance
 EN 50081-1 for emissions, EN 50082-2 for immunity, EN 61000-4-5 for surges

OPTIONS

Digital outputs

Modbus, RS-232C, or RS-485 serial port support; allows external/remote terminal configuration and data log access via a Windows computer

Analog 4-20 mA outputs

Configurable as velocity, flow rate, or temperature; 12-bit resolution, maximum loop resistance is 500 at 18 VDC, 800 at 24 VDC, 1400 at 36 VDC; NAMUR NE43 compliant

Hardware accessories

Available hardware includes sensor support extensions, extension cables, batteries, battery chargers, and adapters



2441 FEATURES & SPECIFICATIONS

Laboratory-grade applications.

The Model 2441 Lab Grade Portable Flow Meter is excellent and well-suited for industrial hygiene and HVAC measurements.

- 13" sensor support length
- 1/4" diameter sensor support
- Sensors temperature rated -40°F to 257°F (-40°C to 125°C)
- Electronics operating temperature range
 -25°C to 65°C, noncondensing
- Velocity time constant

50 miliseconds for velocity changes at 6000 SFPM at a constant temperature and 300 milliseconds for temperature changes at a constant velocity of 6000 SFPM

- Process temperature time constant
 8 seconds at a velocity of 6000 SFPM
- Pressure rating up to 150 PSIG
- Velocity range 0 to 12,000 SFPM
- Temperature accuracy ± (0.5% of reading + 1°C) for velocities above 100 SFPM
- 0.25% repeatability



2442 FEATURES & SPECIFICATIONS

HVAC applications.

The Model 2442 HVAC Portable Flow Meter is designed specifically for HVAC applications. The bendable gooseneck design and telescopic wand allows maximum flexibility in obtaining accurate traverse measurement in typically difficult location, such as ceilings, supply grates, and open areas.

- Unique flexible "gooseneck" between the sensor element and sensor support
- Extendable four-segment telescopic wand
- 47" sensor support length when fully extended
- 1/4" diameter sensor support
- Sensors temperature rated -40°F to 257°F (-40°C to 125°C)
- Electronics operating temperature range -25°C to 65°C, noncondensing
- Velocity time constant
 50 miliseconds for velocity changes at
 6000 SFPM at a constant temperature and 300 milliseconds for temperature changes
 at a constant velocity of 6000 SFPM
- Process temperature time constant
 8 seconds at a velocity of 6000 SFPM
- Pressure rating up to 150 PSIG
- Velocity range 0 to 12,000 SFPM
- Temperature accuracy ± (0.5% of reading + 1°C) for velocities above 100 SFPM
- 0.25% repeatability













Small-to-medium pipe and duct applications.

The Model 2443 Flow Meter is a small, rugged sensor designed for velocity and temperature traverses in small- to medium-sized pipes/ducts, such as in industrial ventilation systems.

- 13" sensor support length
 - Probe shield can be reversed to extend support length up to 22"
- 3/8" diameter sensor support
- Sensors temperature rated
 -40°F to 392°F (-40°C to 200°C)
- Electronics operating temperature range -25°C to 65°C, noncondensing
- Velocity time constant
 - 1 second for velocity changes at 6000 SFPM at a constant temperature and 1 second for temperature changes at a constant velocity of 6000 SFPM
- Process temperature time constant 8 seconds at a velocity of 6000 SFPM
- Pressure rating up to 300 PSIG
- Velocity range 0 to 12,000 SFPM
- Temperature accuracy ± (0.5% of reading + 1°C) for velocities above 100 SFPM
- 0.25% repeatability



2444 FEATURES & SPECIFICATIONS

Large pipe and duct applications.

The Model 2444 Heavy Industrial Portable Flow Meter provides the flexibility for a wide variety of field measurement applications because of multiple 16" sections that can connect up to 64.5" long.

- Up to four extension support lengths 16.5", 32.5", 48.5", 64.5"
- 3/4" diameter sensor support
- Sensors temperature rated -40°F to 392°F (-40°C to 200°C)
- Electronics operating temperature range
 -25°C to 65°C, noncondensing
- Velocity time constant

1 second for velocity changes at 6000 SFPM at a constant temperature and 1 second for temperature changes at a constant velocity of 6000 SFPM

- Process temperature time constant 8 seconds at a velocity of 6000 SFPM
- Pressure rating up to 300 PSIG
- Velocity range 0 to 12,000 SFPM
- Temperature accuracy ± (0.5% of reading + 1°C) for velocities above 100 SFPM
- 0.25% repeatability



2445 FEATURES & SPECIFICATIONS

High temperature applications.

The Model 2445 High-Temperature Portable Flow Meter is designed for very high temperatures (500°C) applications, such as coal-fired power plant stacks, and primary and secondary air ducts.

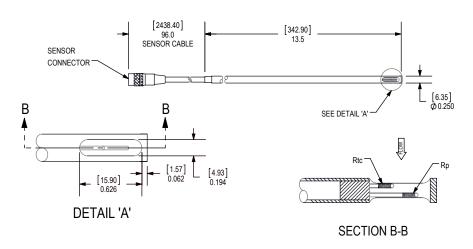
- Five fixed support lengths 24", 36", 48", 60", 72"
- 3/4" diameter sensor support
- Mineral-insulated sensor cable
- Sensors temperature rated
 -40°F to 932°F (-40°C to 500°C)
- Handle (6") temperature rated up to 200°C
- Electronics operating temperature range -25°C to 65°C, noncondensing
- Velocity time constant

1 second for velocity changes at 6000 SFPM at a constant temperature and 1 second for temperature changes at a constant velocity of 6000 SFPM

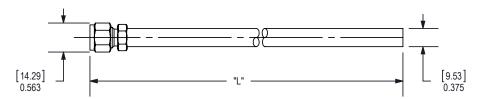
- Process temperature time constant 8 seconds at a velocity of 6000 SFPM
- Pressure rating up to 300 PSIG
- Velocity range 0 to 12,000 SFPM
- Temperature accuracy ± (0.5% of reading + 1°C) for velocities above 100 SFPM
- 0.25% repeatability



MODEL 2441 SENSOR

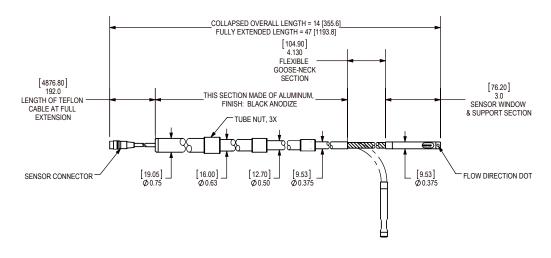


2441 PORTABLE EXTENSION



Dimensions are in inches [millimeters]

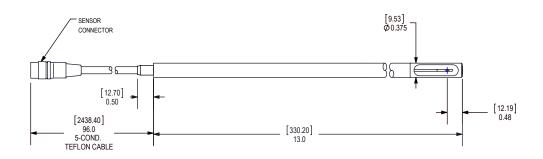
MODEL 2442 WAND & SENSOR



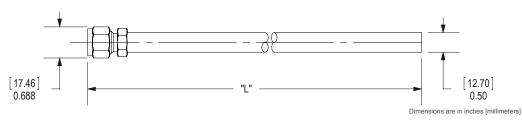
Dimensions are in inches [millimeters]



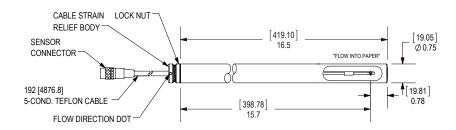
MODEL 2443 SENSOR



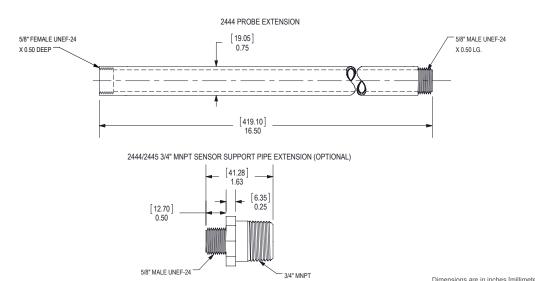
2443 PORTABLE EXTENSION



MODEL 2444 SENSOR



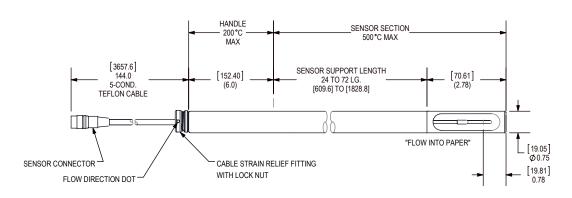
SENSOR SECTION



Dimensions are in inches [millimeters]

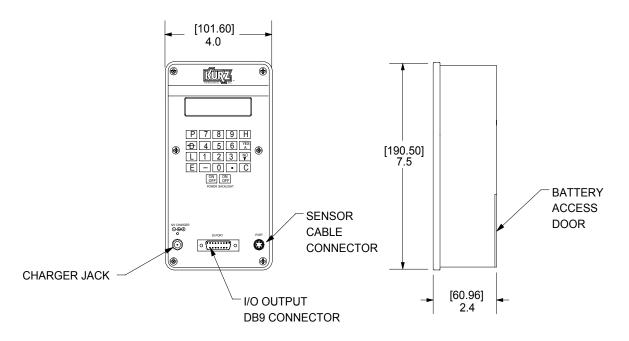


MODEL 2445 PROBE



Dimensions are in inches [millimeters]

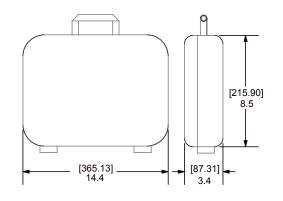
PORTABLE DISPLAY MODULE



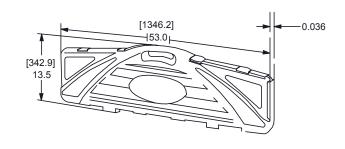
Dimensions are in inches [millimeters]



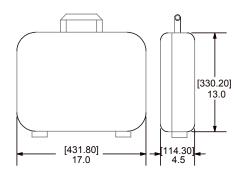
DISPLAY MODULE CARRYING CASE TYPE 1



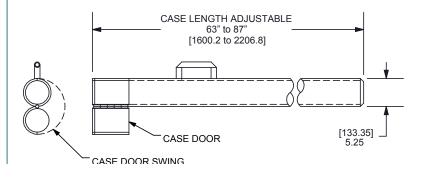
CARRYING CASE FOR MODELS WITH PROBE SUPPORT LENGTHS 24", 30", AND 36"



DISPLAY MODULE CARRYING CASE TYPE 2



CARRYING CASE FOR MODELS WITH PROBE SUPPORT LENGTHS 48" TO 60"





PROCESS TEMPERATURE & COMPENSATION

Kurz thermal flow meters determine the flow rate of gases by recognizing the mass density of molecules in the flow stream. The density of any gas is influenced by temperature changes. Specifying the temperature range experienced by a gas flow ensures repeatability and accuracy.

- Standard Temperature Compensation (STC) is used for small process temperature ranges, in this case from -15°C to 75°C, over a moderate velocity range.
- Velocity Temperature Mapping (VTM) is used when the process temperature and gas velocity vary widely. Multiple velocity calibrations are stored in the meter. VTM compensation is based on Air; specific gas correlations are required to ensure accuracy at high temperatures.

GAS VELOCITY CALIBRATION RANGE

The velocity data is taken in English units and Standard Temperature and Pressure (STP) reference conditions of 77°F and 14.69 PSIA. If metric velocity units or a different STP is required, the user can easily change the STP reference, and select English or metric units using the display/keypad. A sufficient number of calibration data points are taken to ensure accuracy over the entire range.

TIME RESPONSE

Time response is the time required to attain 63% (1 time constant) of the original reading after a step change in process temperature in constant velocity, or a step change in velocity at constant process temperature at an initial mass velocity of 6000 SFPM.

SERIES 2440 ACCESSORIES

Series 2440 Accessories					
Part Number	Description				
150001-01	Model 2441 sensor shield/extender				
260102	RS-232 cable for upload/download, data transfer to PC, firmware updates				
260106	Series 2440 I/O adapter cable				
260108	Series 2440 AC power cord for charger				
260110	Series 2440 vehicle charger adapter, 12 VDC				
260111-01	Series 2440 sensor extension cable, Teflon, 8-foot length				
260111-02	Series 2440 sensor extension cable, Teflon, 16-foot length				
260111-03	Series 2440 sensor extension cable, Teflon, 24-foot length				
320029	Series 2440 battery, 4.5 Ah, six cell, NiMH				
330046	Series 2440 AC charger, 100-240 VAC, 50/60 Hz				
420334	Series 2440 I/O adapter module				
451029	PC data logging program, CD-ROM, manual				



_ 7540 arent numb			- <u></u> F6	_ 5	— — F7		
Number	Model		F5 N	Model	Option	Specialty Gas Velocity Calibration	
754010	2441	Laboratory-grade	Α	All .	01	Air	
754020	2442	HVAC	F6	Model	Option	Gas Velocity Calibration Data Range	
754030	2443	Small-to-medium pipes and ducts		mode.	Орион	Standard temperature compensation (STC) for	
754040 754050	2444	Large pipes and ducts High temperature	24	441	03	the process temperature range -15°C to 75°C Accuracy: ± [3% of reading + 10 SFPM)	
Model	Option					Velocity-temperature mapping (VTM) with tw	
2441	11	CD-AT; Glass-coated platinum wire over ceramic with epoxy sealant	24	441	22	Accuracy: ± [3% of reading + (10 SFPM +	
2442	11	CD-AT; Glass-coated platinum wire over ceramic with epoxy sealant				0.25 SFPM/°C)], above or below 25°C. Standard temperature compensation (STC) for	
2443	13	MC-MT; C-276 alloy with epoxy sealant	24	442	03	the process temperature range -15°C to 75°C; Accuracy: \pm [3% of reading + 10 SFPM)	
2444	13	FD-MT; C-276 alloy	_			,	
2444	17	FD-MT; C-276 alloy with chromium nitride coating	2.	442	22	Velocity-temperature mapping (VTM) with two calibration data sets for the process temperaturange -40°C to 125°C. Accuracy: ± [3% of reading + (10 SFPM +	
2445	13	FD-HHT; C-276 alloy	_	2442			
2445	17	FD-HHT; C-276 alloy with chromium nitride coating				0.25 SFPM/°C)], above or below 25°C. Standard temperature compensation (STC) for the process temperature range -15°C to 75°C; Accuracy: ± [3% of reading + 10 SFPM);	
Model	Optio	Sensor Support Length & Material	24	443	03		
2441	22	13"; 316L stainless steel				Velocity range 12,000 to 15,000 SFPM.	
2442	02	47" extended length; 316L stainless steel support chrome-plated flexible gooseneck anodized aluminum four-section telescopic wand	24	443	24	Velocity-temperature mapping (VTM) with the calibration data sets for the process temperaturange -40°C to 200°C. Feature 4, Option 18 or Accuracy: ± [3% of reading + (20 SFPM +	
2443	22	13"; 316L stainless steel				0.25 SFPM/°C)], above or below 25°C.	
2444	21	16.5" (base length); 316L stainless steel				Velocity-temperature mapping (VTM) with thr calibration data sets for the process temperature	
2444	22	32.5" (base length + one extension); 316L stainless steel	24	444	24	range -40°C to 200°C. Accuracy: ± [3% of reading + (20 SFPM +	
2444	23	48.5" (base length + two extensions); 316L stainless steel				0.25 SFPM/°C)], above or below 25°C. Velocity-temperature mapping (VTM) with for	
2444	24	64.5" (base length + three extensions); 316L stainless steel	24	445	26	calibration data sets for the process temporaring e-40°C to 500°C.	
2445	24	24"; 316L stainless steel				Accuracy: ± [3% of reading + (30 SFPM + 0.25 SFPM/°C)], above or below 25°C.	
2445	25	36"; 316L stainless steel					
2445	26	48"; 316L stainless steel	F7 I/	/O Ada	pter & Digital Outputs ne option from each category; all models. I/O Adapter (first digit) No I/O adapter		
			C	hoose o			
2445	27	60"; 316L stainless steel		Option			
2445	28	72"; 316L stainless steel		0			
Model	Option	n Sensor Cable Length & Material		-		<u> </u>	
2441	11	8 feet; Teflon-insulated cable				I/O adapter includes a 2-foot cable with a multipin ada a 6-foot RS-232 cable with DB9F connectors to suppor	
2442	12	12 feet; Teflon-insulated cable		1	connection	n between the I/O adapter and a Windows	
2443	11	8 feet; Teflon-insulated cable		•		computer, and a connector used for firmware upgrades I/O adapter supports RS-495 or RS-232 and two 4-20 m	
2444	13	16 feet; Teflon-insulated cable				op-powered outputs.	
2445	12	12 feet; Teflon-insulated cable		Option		utputs (second digit)	
Model	Option	Gas Velocity Calibration Data Range		0	No digital		
2441	18	12,000 SFPM		U		· · · · · · · · · · · · · · · · · · ·	
2442	18	12,000 SFPM		2		nA loop-powered outputs, cically isolated.	
2443	18	12,000 SFPM				,	
2443	20	15,000 SFPM					
2444	18	12,000 SFPM					