Nokeval

RMD680 8/16-channel universal input transmitter and multiplexer with serial output RS-485

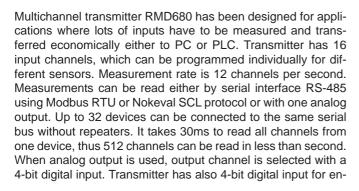
Process inputs: 0/4..20mA, -20..+20mA, 0..10V, -10..+10V

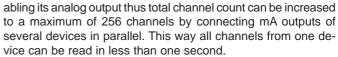
mV input range: -100..+100mV

Thermocouples: B,C,D,E,G,J,K,L,N,R,S,T
RTD sensors: Pt100, Pt1000, Ni, Cu, KTY83

• Resistance input range: 0..40000 ohm

- 1 analog output 0/4..20 mA or 0..10V, channel selection with digital inputs or min/max value
- 2 alarm relays, with common alarms
- Display on front panel
- Programming with front panel keys or with serial interface RS-485
- Modbus RTU and Nokeval SCL serial protocols
- Power supply 24 VDC, galvanically isolated from inputs

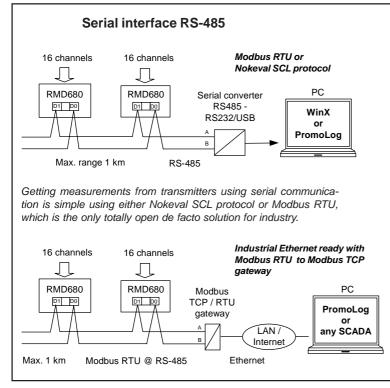




Every channel can be configured totally individually. Channel inputs are differential thus channels don't affect on each other. Transmitter has two alarm relays, that can work as common alarms: if any channel passes alarm limit, the relay activates. Device can be configured either with front panel keys or with serial interface using Mekuwin configuration software. Transmitter is compatible with WinX and PromoLog data-acquisition software and any third party software with Modbus communication.

Digital inputs for selecting





channel for analog output 16 channels 16 channels RMD680 DI DI OUT I analog output 4-20 mA

Multiplexing channels is an economical way to get measurement data for systems where it is not possible to get more analog inputs or serial communication. mAoutputs can be connected in parallel and only one device at a time is active. Active device/channel is selected by digital inputs. 1 analog output from any of the 256 channels (16 channels x 16 devices = 256 channels).

Device

Channel

Technical specification:

RTD sensors:

Sensors Pt100, Pt1000 or Ptxxx (xxx = selectable)

Range -200..+700°C

Accuracy (Pt100) 0.05% of reading + 0.25°C

Temperature coefficient 0.02°C / °C Sensor connection 3-wire

0,25 mA, multiplexed Measurement current Adjustable for each channel Sensor error correction

Ni100 or Nixx (xx = selectable) Sensors

Range -60..+180°C

0.05% of reading + 0.25°C Accuracy Sensors Cu10 or Cuxx (xx = selectable)

-200..+260°C Range KTY83 Sensor -55..+175°C Range

Thermocouples:

Sensor Range Linearization error

В 400..1800°C ±0.3°C C (W5) 0..2300°C +0.5°C D (W3) 400..1800°C ±1.0°C Ε -100..900°C ±0.2°C 1000..2300°C ±2.0°C G (W) ±1.0°C J -160..950°C -150..1370°C ±0.5°C K L -150..900°C ±0.5°C ±0.1°C Ν 0..1300°C R 0..1700°C ±0.5°C S 0..1700°C ±0.5°C -200..400°C Т ±1.0°C

Accuracy 0.05% of reading + 1°C + linearization error

Line resistance effect $< 1 k\Omega$, no effect Cold junction error 0.02°C/°C

Process inputs (freely scalable):

mA-inputs 0/4..20mA, ±20mA

0.008mA Accuracy Input resistance about 70Ω

V-inputs ±1V, 2.5V(-1..+2.5V), ±10V Accuracy 0.05% of reading + 0.01V Input resistance $>500k\Omega$ (1, 2.5V) , >1 M Ω (10V)

Other inputs (freely scalable):

mV-inputs ±55, ±100mV

0,1% of reading + 0.01mV Accuracy

Input resistance >1 MΩ

 $0..400 \Omega / 4 k\Omega / 40 k\Omega$ Resistance inputs

Accuracy 1% of FS

Serial interface:

Connection RS-485 (2-wire)

Protocols Modbus RTU, Nokeval SCL and Meku Baud rate 1200, 2400, 4800, 9600, 19200, 38400, 57600

SCL:8N1 Modbus: 8E1, 8O1, 8N2 Bits Reaction time SCL: < 40ms Modbus: < 4ms

SCL: 110ms Modbus: 30ms @ 38400 16 channel read

Maximum range 1000 m

Alarms: 2 alarm relays, max 250VAC, 2A resistive

General alarms selectable

Digital inputs: Output- and/or display channel selection

4 bits for device address, 4 bits for channel

Analog output: 0/4-20mA and 0-10V (freely scalable)

0.05%, resolution 12 bits Accuracy

mA output load 6000

Reaction time <40 ms after channel change

Programming: With serial interface RS-485 (PC) Meku

protocol or directly with front panel keys

General information:

16 input channels, differential input Channel count

Digital display 5 digit red LED display, height 7.5 mm

and 2 digit channel display Input / Output 1 kV / 1 min

Galvanic isolation 12 (25 at maximum rate) channels/s Measurement rate

AD resolution 16 bits (±32767)

Differential input mV in: -0.15..+0.95V V,mA in: -1..3V

EMC immunity EN 61326 EMC emissions

EN 61326 class B

Operating temperature -10..60 °C Storage temperature

-30..+70 °C Humidity 0..95 % non condensing

Enclosure material Plastic Lexan 940 / Noryl VO 1550

Installation DIN-rail, 35 mm Detachable, 1.5 mm² Terminals connectors

Weight 320g

Power supply 24 VDC ±15 %, <100 mA

RMD680-16-24V How to order:

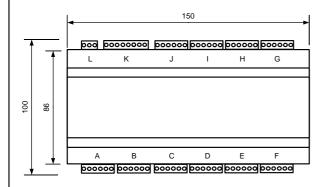
Model 8 or 16 channels

Options:

Configuration software MekuWin (PC software)

USB-RS485 converter DCS770

Connections and dimensions:



Every 6 pin connector has two channels. Connection diagram shows only first and last channel pairs.

